

Issue Information

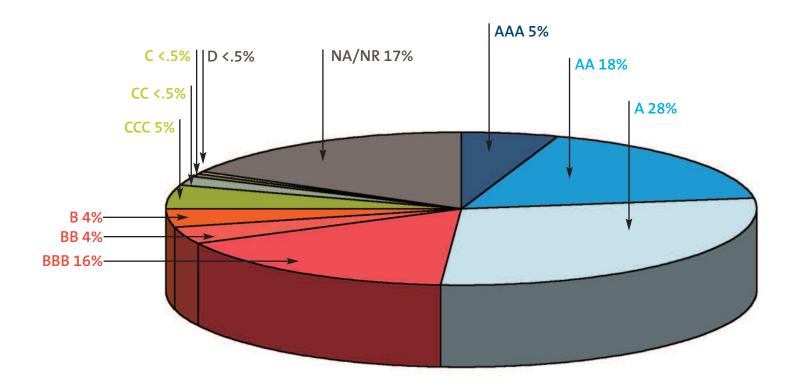
TRACE Fact Book 2008

Issue Information Graphs & Data Tables

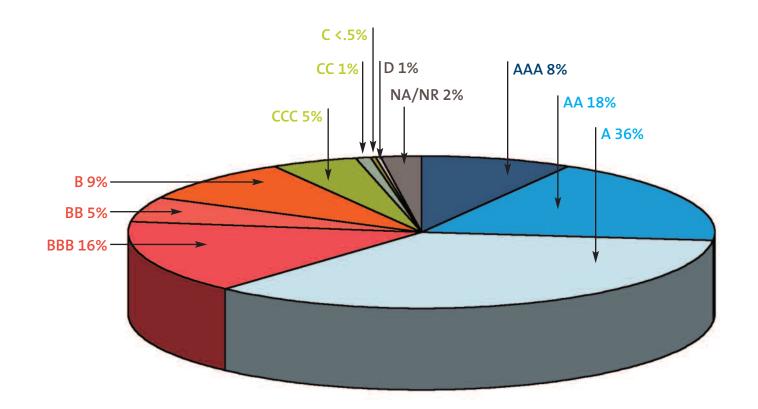
Distribution of Active TRACE Issues by Rating Category in 2008 (excluding equity CUSIPs)	2
Distribution of Trades by Rating Category in 2008 (excluding equity CUSIPs)	3
Distribution of Par Value Traded by Rating Category in 2008 (excluding equity CUSIPs)	4
Issues (excluding convertible bonds and equity CUSIPs)	5
Convertible Bond Issues (excluding equity CUSIPs)	6
Top 50 Publicly Traded Investment-Grade Issues by Number of Trades Executed in 2008 (excluding convertible bonds, equity CUSIPs and 144As)	7
Top 50 Publicly Traded Investment-Grade Issues by Par Value Traded in 2008 (excluding convertible bonds, equity CUSIPs and 144As)	8
Top 50 Publicly Traded High-Yield Issues by Number of Trades Executed in 2008 (excluding convertible bonds, equity CUSIPs and 144As)	9
Top 50 Publicly Traded High-Yield Issues by Par Value Traded in 2008 (excluding convertible bonds, equity CUSIPs and 144As)	10
Top 25 Publicly Traded Convertible Bond Issues by Number of Trades Executed in 2008 (excluding equity CUSIPs and 144As)	11
Top 25 Publicly Traded Convertible Bond Issues by Par Value Traded in 2008 (excluding equity CUSIPs and 144As)	12

Issue Information Graphs

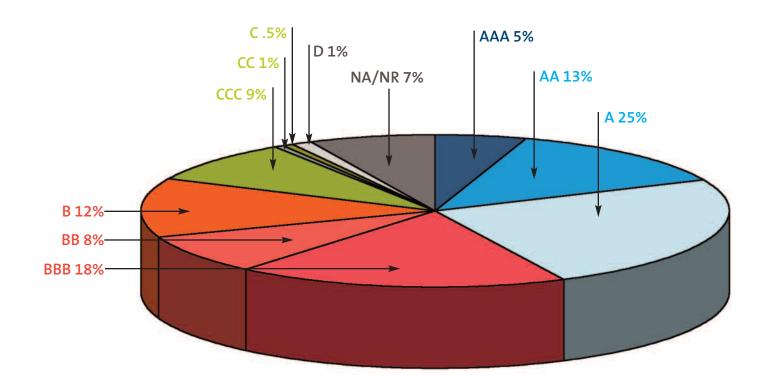
Distribution of Active TRACE Issues by Rating Category in 2008 (excluding equity CUSIPs)



Distribution of Trades by Rating Category in 2008 (excluding equity CUSIPs)



Distribution of Par Value Traded by Rating Category in 2008 (excluding equity CUSIPs)



Issue Information Tables

 Table 1
 Issues (excluding convertible bonds and equity CUSIPs)

	2006	2007	2008	Q108	Q208	Q308	Q408
Total	32,221	34,740	29,531	34,826	34,949	34,537	29,531
Publicly Traded	25,656	27,037	23,799	27,204	27,374	27,096	23,799
Investment Grade	21,021	23,043	20,722	23,766	24,060	23,522	20,722
AAA	1,879	2,159	1,605	2,559	2,134	2,129	1,605
AA	6,051	7,566	5,473	7,741	8,439	7,771	5,473
Α	8,867	8,553	8,675	8,358	8,566	9,001	8,675
BBB	4,224	4,765	4,969	5,108	4,921	4,621	4,969
High-Yield	11,200	11,697	8,809	11,060	10,889	11,015	8,809
BB	2,356	2,316	986	1,541	1,536	1,428	986
В	2,707	2,588	993	3,170	3,057	2,931	993
CCC	886	1,044	1,477	1,044	1,062	1,547	1,477
CC	85	69	662	77	72	83	662
С	50	53	115	43	50	90	115
D	100	84	186	171	154	147	186
NA/NR	5,016	5,543	4,390	5,014	4,958	4,789	4,390
Fixed Coupon	24,036	24,475	19,495	24,296	24,172	23,655	19,495
Floating Rate	6,264	7,878	7,732	8,186	8,405	8,544	7,732
Other	1,921	2,387	2,304	2,344	2,372	2,338	2,304
144A	6,565	7,703	5,732	7,622	7,575	7,441	5,732

Note: As of the last day of the period.

 Table 2
 Convertible Bond Issues (excluding equity CUSIPs)

	2006	2007	2008	Q108	Q208	Q308	Q408
Total	2,030	2,187	1,687	2,206	2,185	2,151	1,687
Publicly Traded	1,172	1,286	990	1,295	1,277	1,249	990
Investment Grade	559	566	345	573	561	516	345
AAA	25	29	20	32	28	28	20
AA	149	146	49	139	137	112	49
Α	149	162	149	158	164	155	149
BBB	236	229	127	244	232	221	127
High-Yield	1,471	1,621	1,342	1,633	1,624	1,635	1,342
BB	159	195	172	204	228	241	172
В	252	260	161	240	222	245	161
CCC	76	79	89	86	85	96	89
CC	10	5	13	4	5	7	13
С	9	11	15	11	10	13	15
D	16	12	7	7	5	7	7
NA/NR	949	1,059	885	1,081	1,069	1,026	885
Fixed Coupon	1,620	1,746	1,398	1,766	1,757	1,711	1,398
Floating Rate	410	441	289	440	428	440	289
144A	858	901	697	911	908	902	697

Note: As of the last day of the period.

nk SYMBOL	ISSUER NAME	COUPON	MATURITY	RATING	TRADES	DEALERS REPORTING
1 GE.HEE	GENERAL ELECTRIC CAPITAL CORPORATION	5.250	12/6/17	AAA	27,712	408
2 GE.AAD	GENERAL ELECTRIC CAPITAL CORPORATION	6.000	6/15/12	AAA	25,440	409
3 GE.HEH	GENERAL ELECTRIC CAPITAL CORP	5.875	1/14/38	AAA	24,232	275
4 GE.HFA	GENERAL ELECTRIC CAPITAL CORP	5.625	5/1/18	AAA	22,026	354
5 GE.ADF	GENERAL ELECTRIC COMPANY	5.000	2/1/13	AAA	20,811	349
6 GS.KJ	THE GOLDMAN SACHS GROUP, INC.	6.875	1/15/11	A	19,926	390
7 JPM.KPC	JPMORGAN CHASE & CO	7.900		A	19,491	223
8 C.HEF	CITIGROUP INC.	5.000	9/15/14	A	17,563	272
9 GE.HDS	GENERAL ELECTRIC CAPITAL CORP	5.250	10/19/12	AAA	16,945	342
10 GS.KW	GOLDMAN SACHS GROUP, INC. (THE)	6.600	1/15/12	A	16,814	322
11 MS.QP	MORGAN STANLEY	4.750	4/1/14	A	16,611	278
12 GE.HDM	GENERAL ELECTRIC CAPITAL CORP	5.625	9/15/17	AAA	15,350	271
13 WMT.IC	WAL-MART STORES INC	6.500	8/15/37	AA	15,105	151
14 GS.OU	GOLDMAN SACHS GROUP, INC. (THE)	5.700	9/1/12	A	14,439	288
15 T.KF	AT&T INC	6.300	1/15/38	A	14,058	117
16 HD.GJ	HOME DEPOT INC	5.250	12/16/13	BBB	13,955	286
17 GS.QA	GOLDMAN SACHS GROUP, INC. (THE)	6.125	2/15/33	A	13,355	163
18 AXP.LX	AMERICAN EXPRESS CREDIT CORPORATION	7.300	8/20/13	A	12,783	255
19 BLS.HS	BELLSOUTH CORPORATION	5.200	9/15/14	A	12,714	248
20 JPM.KRR	JPMORGAN CHASE & CO	6.400	5/15/38	AA	12,643	102
21 HD.GG	HOME DEPOT INC	5.200	3/1/11	BBB	12,630	298
22 MS.IY	MORGAN STANLEY DEAN WITTER & CO.	6.750	4/15/11	A A	12,328	291
23 MS.QG	MORGAN STANLEY	3.875	1/15/09		12,069	250
24 GE.HEZ	GENERAL ELECTRIC CAPITAL CORP	4.800	5/1/13	AAA	11,980	340
25 GE.WB	GENERAL ELECTRIC CAPITAL CORPORATION	5.875	2/15/12	AAA	11,763	323
26 HD.GH	HOME DEPOT INC	5.400	3/1/16	BBB	11,685	274
27 GS.YW	GOLDMAN SACHS GROUP INC	6.150	4/1/18	A	11,187	254
28 WMT.HN	WAL-MART STORES, INC.	4.550	5/1/13	AA	11,129	215
29 GE.ACE	GENERAL ELECTRIC CAPITAL CORPORATION	5.450	1/15/13	AAA	10,993	300
30 GS.UY	GOLDMAN SACHS GROUP INC	4.500	6/15/10	A	10,922	263
31 MS.RU	MORGAN STANLEY	4.000	1/15/10	A	10,850	257
32 MER.HE	MERRILL LYNCH & CO., INC.	6.000	2/17/09	A	10,670	312
33 KFT.GD	KRAFT FOODS, INC.	5.625	11/1/11	BBB	10,573	246
34 GS.WL	GOLDMAN SACHS GROUP INC	5.625	1/15/17	Α	10,342	268
35 AXP.LJ	AMERICAN EXPRESS CO	6.150	8/28/17	Α	10,291	227
36 GS.YL	GOLDMAN SACHS GROUP INC	5.950	1/18/18	Α	10,041	217
37 GS.JO	GOLDMAN SACHS GROUP, INC. (THE)	6.650	5/15/09	A	10,000	312
38 T.KG	AT&T INC	5.500	2/1/18	Α	9,798	247
39 JPM.JPF	JPMORGAN CHASE & CO	6.000	1/15/18	AA	9,719	192
40 GS.UG	GOLDMAN SACHS GROUP, INC. (THE)	5.125	1/15/15	Α	9,716	226
41 CIT.IF	CIT GROUP, INC. (THE)	3.375	4/1/09	BBB	9,651	285
42 JPM.QP	J.P. MORGAN CHASE & CO.	5.750	1/2/13	A	9,646	212
43 T.KE	AT&T INC	4.950	1/15/13	A	9,435	232
44 GE.ZY	GENERAL ELECTRIC CAPITAL CORPORATION	4.625	9/15/09	AAA	9,169	290
45 MER.GRU	MERRILL LYNCH & CO INC	6.050	8/15/12	A	9,041	271
46 MER.GUL	MERRILL LYNCH & CO INC	5.450	2/5/13	A	8,668	264
47 GS.XV	GOLDMAN SACHS GROUP INC	6.750	10/1/37	A	8,622	210
48 GS.JR	GOLDMAN SACHS GROUP, INC. (THE)	7.350	10/1/09	A	8,498	289
49 CIT.SO	CIT GROUP INC	5.000	11/24/08	A	8,467	260
50 CSCO.GC		5.500	2/22/16	A		203
30 C3CO.GC	CISCO SYSTEMS INC	5.500	2/22/16	А	8,417	20.

 Table 4
 Top 50 Publicly Traded Investment-Grade Issues by Par Value Traded in 2008 (excluding convertible bonds, equity CUSIPs and 144As)

Rank	SYMBOL	ISSUER NAME	COUPON	MATURITY	RATING	PAR VALUE*	DEALERS REPORTING
1	JPM.KPC	JPMORGAN CHASE & CO	7.9		Α	16,119,693	223
2	GE.HEH	GENERAL ELECTRIC CAPITAL CORP	5.875	1/14/38	AAA	12,173,376	275
	C.HFM	CITIGROUP INC	8.4		BBB	11,685,044	156
	JPM.JPF	JPMORGAN CHASE & CO	6	1/15/18	AA	11,269,138	192
	BAC.HBW	BANK OF AMERICA CORP	8		Α	10,424,981	125
6	GE.HFA	GENERAL ELECTRIC CAPITAL CORP	5.625	5/1/18	AAA	10,134,293	354
	MS.GGO	MORGAN STANLEY	6.625	4/1/18	Α	9,496,996	138
8	BSC.GQK	BEAR STEARNS & CO INC	7.250	2/1/18	AA	9,013,133	224
	GE.HEE	GENERAL ELECTRIC CAPITAL CORPORATION	5.250	12/6/17	AAA	8,916,435	408
10	MER.GVC	MERRILL LYNCH & CO INC	6.875	4/25/18	Α	8,910,664	156
	GE.HDS	GENERAL ELECTRIC CAPITAL CORP	5.250	10/19/12	AAA	8,880,845	342
	GS.YW	GOLDMAN SACHS GROUP INC	6.150	4/1/18	Α	8,726,641	254
	WB.SO	WACHOVIA CORP	7.980		Α	8,255,012	132
	C.HFL	CITIGROUP INC	5.500	4/11/13	Α	7,661,292	145
	BAC.HDV	BANK OF AMERICA CORPORATION	5.650	5/1/18	Α	7,239,309	133
	MS.QG	MORGAN STANLEY	3.875	1/15/09	A	7,230,866	250
	GS.XV	GOLDMAN SACHS GROUP INC	6.750	10/1/37	A	7,066,293	210
	GE.HEZ	GENERAL ELECTRIC CAPITAL CORP	4.800	5/1/13	AAA	6,729,616	340
	WFC.GDT	WELLS FARGO & CO	5.625	12/11/17	AA	6,314,129	190
	WFC.GDW	WELLS FARGO & CO	4.375	1/31/13	AA	6,277,745	189
	MS.IY	MORGAN STANLEY DEAN WITTER & CO.	6.750	4/15/11	A	5,609,597	291
	BAC.HBM	BANK OF AMERICA CORP	5.750	12/1/17	A	5,575,494	156
	GS.YL	GOLDMAN SACHS GROUP INC	5.950	1/18/18	A	5,515,032	217
	C.HFK	CITIGROUP INC	6.875	3/5/38	A	5,477,645	97
	MER.GUL	MERRILL LYNCH & CO INC	5.450	2/5/13	A	5,347,242	264
	WB.SQ	WACHOVIA CORP	5.500	5/1/13	A	5,339,173	133
	MS.GDZ	MORGAN STANLEY	5.950	12/28/17	A	5,262,432	160
	GE.AAD	GENERAL ELECTRIC CAPITAL CORPORATION	6.000	6/15/12	AAA	5,132,443	409
	WB.SN	WACHOVIA CORP	5.750	2/1/18	A	5,073,718	157
	T.KG	AT&T INC	5.500	2/1/18	A	5,056,344	247
	C.HFI	CITIGROUP INC	6.125	11/21/17	A	4,995,035	118
	FCX.GL	FREEPORT-MCMORAN COPPER & GOLD INC	8.375	4/1/17	BBB	4,987,847	152
	C.HFP	CITIGROUP INC	6.500	8/19/13	A	4,808,526	144
	CFC.SE	COUNTRYWIDE FINANCIAL CORP	5.800	6/7/12	A	4,717,394	141
	T.KF	AT&T INC	6.300	1/15/38	A	4,687,978	117
	MS.RU	MORGAN STANLEY	4.000	1/15/10	A	4,636,261	257
	C.HFN	CITIGROUP INC	6.125	5/15/18	A	4,542,868	123
	RIO.GP	VALE OVERSEAS LTD	6.875	11/21/36	BBB	4,493,398	84
	BSC.GPS	BEAR STEARNS & CO INC	6.400	10/2/17	AA	4,389,449	197
	SSB.GCZ	CITIGROUP CAPITAL XXI	8.300	12/21/77	BBB	4,280,111	67
	IBM.KM	IBM INTERNATIONAL GROUP CAPITAL LLC	3.848	7/29/09	A	4,271,107	41
	GS.KJ	THE GOLDMAN SACHS GROUP, INC.	6.875	1/15/11	A	4,208,599	390
	WMT.IC	WAL-MART STORES INC	6.500	8/15/37	ĀA	4,202,131	151
	BAC.HDX	BANK OF AMERICA CORP	8.125	0/10/0/	A	4,120,376	93
	CFC.NX	COUNTRYWIDE FINANCIAL CORP	6.250	5/15/16	A	4,081,828	161
	PBR.GM	PETROBRAS INTERNATIONAL FINANCE CO	5.875	3/1/18	BBB	3,949,857	104
	C.HEF	CITIGROUP INC.	5.000	9/15/14	A	3,831,228	272
	JPM.KRR	JPMORGAN CHASE & CO	6.400	5/15/38	AA	3,818,320	102
	MS.GIM	MORGAN STANLEY	6.000				146
	AIG.PAI			4/28/15	Α	3,756,742	167
50	AIG.PAI	AMERICAN INTERNATIONAL GROUP INC	5.850	1/16/18	Α	3,733,633	107

 Table 5
 Top 50 Publicly Traded High-Yield Issues by Number of Trades Executed in 2008 (excluding convertible bonds, equity CUSIPs and 144As)

						DEALERS
Rank SYMBO	DL ISSUER NAME	COUPON	MATURITY	RATING	TRADES	REPORTING
1 F.IB	FORD MOTOR CREDIT COMPANY	5.800	1/12/09	CCC	21,011	401
2 WM.IE	WASHINGTON MUTUAL, INC.	4.000	1/15/09	D	18,497	348
3 F.IF	FORD MOTOR CREDIT COMPANY	7.375	10/28/09	CCC	16,898	404
4 GMA.G		5.850	1/14/09	CC	14,988	371
5 GMA.G		7.750	1/19/10	D	14,538	373
6 GMA.IF		5.625	5/15/09	CC	11,489	366
7 WM.HE	,	8.250	4/1/10	D	10,774	287
8 GM.GM		7.200	1/15/11	С	10,551	344
9 GM.HB		8.375	7/15/33	С	10,248	281
10 LEH.JD		5.625	1/24/13	CCC	7,439	238
11 F.IT	FORD MOTOR CREDIT COMPANY	7.250	10/25/11	CCC	6,985	266
12 ABK.G		9.375	8/1/11	BB	6,936	227
13 F.GY	FORD MOTOR COMPANY	7.450	7/16/31	CC	6,887	252
14 TRB.H.		4.875	8/15/10	D	6,449	189
15 GMA.H		6.875	9/15/11	D	6,427	240
16 WM.IL	WASHINGTON MUTUAL, INC.	4.200	1/15/10	D	6,152	238
17 GMA.H		7.250	3/2/11	D	6,090	260
18 RAD.G		6.875	8/15/13	CCC	5,381	188
19 GMA.H		8.000	11/1/31	D	5,356	223
20 LEH.HE		6.500	7/19/17	С	5,148	204
21 GT.GF	GOODYEAR TIRE & RUBBER COMPANY (THE)	7.857	8/15/11	В	4,959	246
22 LEH.HF		7.200	8/15/09	CCC	4,905	216
23 WYNN.		6.625	12/1/14	BB	4,882	155
24 DOL.GI		8.625	5/1/09	CCC	4,837	188
25 GM.HC		8.250	7/15/23	С	4,807	233
26 H.GL	REALOGY CORP	10.500	4/15/14	С	4,794	137
27 F.IK	FORD MOTOR CREDIT COMPANY	7.875	6/15/10	CCC	4,771	254
28 FSEM.0		10.125	12/15/16	В	4,711	161
29 LEH.GZ		5.250	2/6/12	CCC	4,571	214
30 CYH.GI		8.875	7/15/15	В	4,562	98
31 IAR.GB		8.000	11/15/16	CCC	4,440	129
32 GM.HA		7.125	7/15/13	С	4,380	252
33 F.GAA	FORD MOTOR CREDIT COMPANY	7.000	10/1/13	CCC	4,338	207
34 GMA.H		6.875 7.875	8/28/12 11/1/09	CCC	4,327	223
35 LEH.HC 36 LEH.TZ	•	3.600	3/13/09	CCC	4,318 4,079	198 182
37 WM.HV		6.875	6/15/11	D	4,079	187
38 MBI.GF		6.400	8/15/22	BB	3,995	182
39 ARS.G		10.000	12/15/16	CCC	3,822	138
40 CHK.H		6.500	8/15/17	BB	3,789	113
41 LEH.XS		4.250	1/27/10	CCC	3,727	197
42 CHTR.		11.000	10/1/15	CCC	3,623	86
43 SFD.G0		7.000	8/1/11	В	3,571	143
44 F.IO	FORD MOTOR CREDIT COMPANY	7.375	2/1/11	CCC	3,546	209
45 DJTE.0		8.500	6/1/15	D	3,453	139
46 S.GJ	Sprint Capital Corporation	6.875	11/15/28	BB	3,448	122
47 WWY.0		4.300	7/15/10	NR	3,440	187
48 F.GAB	FORD MOTOR CREDIT COMPANY	5.625	10/1/08	В	3,365	174
49 S.IU	SPRINT CAPITAL CORPORATION	7.625	1/30/11	BB	3,345	196
50 GM.GN		6.850	10/15/08	CCC	3,341	187
30 GIVI.GIV	SEALINE MOTORO HOVA SCOTIA HARGE CONFORATION	0.030	10/13/00	000	3,371	107

Table 6 Top 50 Publicly Traded High-Yield Issues by Par Value Traded In 2008 (excluding convertible bonds, equity CUSIPs and 144As)

Donk	CVMBOL	ISSUER NAME	COUPON	MATURITY	DATING	PAR VALUE*	DEALERS
Rank	SYMBOL LEH.JDJ			MATURITY 1/24/12	RATING CCC		REPORTING 238
	GM.HB	LEHMAN BROTHERS HOLDINGS INC	5.625 8.375	1/24/13 7/15/33	C	15,299,676	281
	LEH.JGY	GENERAL MOTORS CORPORATION LEHMAN BROTHERS HOLDINGS INC	6.875	5/2/18	CCC	11,036,123 10,923,777	90
	IAR.GB	IDEARC INC	8	11/15/16	CCC	9,012,418	129
	CHTR.HM	CCH LLC	<u>o</u>	10/1/15	CCC	8,894,237	86
	F.GY	FORD MOTOR COMPANY	7.450	7/16/31	CC	8,077,862	252
	GMA.HF	GENERAL MOTORS ACCEPTANCE CORPORATION	8.000	11/1/31	D		223
	CYH.GI	COMMUNITY HEALTH SYSTEMS INC	8.875	7/15/15	В	7,933,643 7,469,287	98
	F.IB	FORD MOTOR CREDIT COMPANY	5.800	1/12/09	CCC	7,465,267	401
	S.HM	SPRINT NEXTEL CORP	6.000	12/1/16	BB	7,020,832	136
	GMA.HE	GENERAL MOTORS ACCEPTANCE CORPORATION	6.875	9/15/11	D	6,819,069	240
	GM.GM	GENERAL MOTORS ACCEPTANCE CORPORATION GENERAL MOTORS CORPORATION	7.200	1/15/11	C	6,333,377	344
	S.HK	SPRINT CAPITAL CORPORATION	8.750	3/15/32	BB	6,160,572	99
	F.IF	FORD MOTOR CREDIT COMPANY	7.375	10/28/09	CCC	5,447,891	404
	S.GJ	Sprint Capital Corporation	6.875	11/15/28	BB	5,239,119	122
	CHTR.GL	CCH II LLC	10.250	9/15/10	CCC	5,231,732	58
	RDCC.GF	RESIDENTIAL CAPITAL CORP	8.375	6/30/10	C	5,095,061	59
	S.HJ	SPRINT CAPITAL CORPORATION	8.375	3/15/12	BB	4,983,226	148
	WM.IE	WASHINGTON MUTUAL, INC.	4.000	1/15/09	D	4,892,646	348
	FSEM.GN	FREESCALE SEMICONDUCTOR INC	8.875	12/15/14	В		72
	S.IU	SPRINT CAPITAL CORPORATION	7.625	1/30/11	BB	4,852,852 4,787,744	196
	S.GM	SPRINT CAPITAL CORPORATION SPRINT CAPITAL CORPORATION	6.900	5/1/19	BB	4,737,306	111
	LEH.HEP		6.500	7/19/17	С		204
	LEH.JAD	LEHMAN BROTHERS HOLDINGS PLC LEHMAN BROTHERS HOLDINGS INC.	6.200	9/26/14	CCC	4,659,013	129
	HCA.HT	HCA INC	9.250	11/15/16	В	4,367,622	85
	GMA.IFU	GENERAL MOTORS ACCEPTANCE CORPORATION		5/15/09	CC	4,267,577	366
	WYNN.GE	WYNN LAS VEGAS LLC	5.625	12/1/14	BB	4,083,145	
			6.625 8.500		D	4,050,985	155 139
	DJTE.GA	TRUMP ENTERTAINMENT RESORTS INC		6/1/15	С	4,026,358	
	LEH.HEQ	LEHMAN BROTHERS HOLDINGS INC	6.875	7/17/37		3,942,255	118
	F.GSA	FORD MOTOR CREDIT COMPANY	9.203	4/15/12	CCC	3,887,973	37
	WM.IT	WASHINGTON MUTUAL INC	5.250	9/15/17	D	3,764,607	140
	GMA.IMW	GENERAL MOTORS ACCEPTANCE CORPORATION	6.750	12/1/14	D	3,732,142	156
	LEH.HEO	LEHMAN BROTHERS HOLDINGS INC	6.000	7/19/12	CCC	3,703,534	174
	FSEM.GL	FREESCALE SEMICONDUCTOR INC	10.125	12/15/16	В	3,678,649	161
	F.GRY	HERTZ CORP	8.875	1/1/14	В	3,676,060	125
	S.IS	NEXTEL COMMUNICATIONS, INC.	7.375	8/1/15	BB	3,591,004	173
	LEH.GZJ	LEHMAN BROTHERS HOLDINGS INC	5.250	2/6/12	CCC	3,552,379	214
	LEH.JLE	LEHMAN BROTHERS HOLDINGS INC	7.500	5/11/38	C	3,542,772	89
	F.GSG	FORD MOTOR CREDIT CO	8.000	12/15/16	CCC	3,539,244	79
	FSEM.GJ	FREESCALE SEMICONDUCTOR INC	9.125	12/15/14	В	3,528,739	66
	TROU.GA	TROPICANA ENTERTAINMENT LLC	9.625	12/15/14	D	3,453,479	63
	F.GSL	FORD MOTOR CREDIT CO	9.750	9/15/10	CCC	3,360,639	146
	H.GL	REALOGY CORP	10.500	4/15/14	С	3,349,280	137
	GMA.HC	GENERAL MOTORS ACCEPTANCE CORPORATION	7.250	3/2/11	D	3,319,374	260
	GMA.GY	GENERAL MOTORS ACCEPTANCE CORPORATION	7.750	1/19/10	D	3,279,168	373
	NXPV.GF	NXP BV	9.500	10/15/15	CCC	3,275,076	43
	RMK.GJ	ARAMARK CORP	8.500	2/1/15	В	3,225,217	76
	F.GAA	FORD MOTOR CREDIT COMPANY	7.000	10/1/13	CCC	3,127,962	207
	LEH.HGE	LEHMAN BROTHERS HOLDINGS INC	6.750	12/28/17	С	3,089,925	129
50	RDCC.GM	RESIDENTIAL CAPITAL CORP	3.490	6/9/08	CCC	3,045,233	50

Table 7 Top 25 Publicly Traded Convertible Bond Issues by Number of Trades Executed in 2008 (excluding equity CUSIPs and 144As)

							DEALERS
Rank	SYMBOL	ISSUER NAME	COUPON	MATURITY	RATING	TRADES	REPORTING
1	INTC.GD	INTEL CORP	2.950	12/15/35	Α	5,308	136
2	NCC.QP	NATIONAL CITY CORP	4.000	2/1/11	Α	4,572	79
3	RIG.HB	TRANSOCEAN INC	1.625	12/15/37	BBB	4,386	104
4	NBR.GP	NABORS INDUSTRIES INC	0.940	5/15/11	BBB	3,976	106
5	EMC.GE	EMC CORP	1.750	12/1/11	Α	3,675	102
6	F.GSF	FORD MOTOR CO	4.250	12/15/36	CC	3,550	108
7	WYE.GM	WYETH	2.621	1/15/24	Α	3,419	95
8	VNO.GH	VORNADO REALTY TRUST	3.625	11/15/26	BBB	3,234	88
9	MDT.GK	MEDTRONIC INC	1.625	4/15/13	Α	3,168	73
10	RIG.HA	TRANSOCEAN INC	1.500	12/15/37	BBB	3,126	71
11	S.HV	NEXTEL COMMUNICATIONS INC.	5.250	1/15/10	BB	3,118	149
12	AMGN.GN	AMGEN INC	0.375	2/1/13	Α	3,075	76
13	TEVA.GI	TEVA PHARMACEUTICAL FINANCE CO LLC	1.750	2/1/26	BBB	3,025	88
14	MDT.GJ	MEDTRONIC INC	1.500	4/15/11	Α	3,014	120
15	CMRN.GB	CAMERON INTERNATIONAL CORP	2.500	6/15/26	BBB	2,835	83
16	EMC.GF	EMC CORP	1.750	12/1/13	Α	2,825	60
17	BTU.GH	PEABODY ENERGY CORP	4.750	12/15/66	BB	2,815	86
18	NIHD.GH	NII HOLDINGS INC	3.125	6/15/12	NR	2,801	84
19	HOLX.GA	HOLOGIC INC	2.000	12/15/37	В	2,742	84
20	IGT.GG	INTERNATIONAL GAME TECHNOLOGY	2.600	12/15/36	BBB	2,647	75
21	MER.GHV	MERRILL LYNCH & CO., INC.	0.000	3/13/32	Α	2,548	68
22	RIG.HC	TRANSOCEAN INC	1.500	12/15/37	BBB	2,466	72
23	AMGN.GM	AMGEN INC	0.125	2/1/11	Α	2,409	73
24	CCL.GH	CARNIVAL CORPORATION	2.000	4/15/21	Α	2,357	84
25	LLL.GR	L-3 COMMUNICATIONS HOLDINGS INC	3.000	8/1/35	BB	2,343	88

Table 8 Top 25 Publicly Traded Convertible Bond Issues by Par Value Traded in 2008 (excluding equity CUSIPs and 144As)

							DEALERS
Rank	SYMBOL	ISSUER NAME	COUPON	MATURITY	RATING	PAR VALUE*	REPORTING
1	F.GSF	FORD MOTOR CO	4.250	12/15/36	CC	15,391,922	108
2	NBR.GP	NABORS INDUSTRIES INC	0.940	5/15/11	BBB	10,698,811	106
3	RIG.HC	TRANSOCEAN INC	1.500	12/15/37	BBB	10,354,963	72
4	RIG.HB	TRANSOCEAN INC	1.625	12/15/37	BBB	10,339,072	104
5	RIG.HA	TRANSOCEAN INC	1.500	12/15/37	BBB	9,962,984	71
6	CFC.ST	COUNTRYWIDE FINANCIAL CORP	1.253	4/15/37	Α	8,849,450	54
7	NCC.QP	NATIONAL CITY CORP	4.000	2/1/11	Α	8,443,522	79
8	MER.GHV	MERRILL LYNCH & CO., INC.	0.000	3/13/32	Α	8,183,439	68
9	EMC.GF	EMC CORP	1.750	12/1/13	Α	8,100,250	60
10	AMGN.GN	AMGEN INC	0.375	2/1/13	Α	7,711,156	76
11	AMGN.GM	AMGEN INC	0.125	2/1/11	Α	7,659,884	73
12	EMC.GE	EMC CORP	1.750	12/1/11	Α	6,637,126	102
13	HOLX.GA	HOLOGIC INC	2.000	12/15/37	В	6,276,612	84
14	MDT.GK	MEDTRONIC INC	1.625	4/15/13	Α	6,009,273	73
15	MDT.GJ	MEDTRONIC INC	1.500	4/15/11	Α	5,746,441	120
16	PRU.GBB	PRUDENTIAL FINANCIAL INC	0.000	12/12/36	Α	5,354,114	79
17	CFC.SU	COUNTRYWIDE FINANCIAL CORP	0.000	5/15/37	Α	5,174,506	27
18	L.GT	LIBERTY MEDIA CORPORATION	3.125	3/30/23	BB	4,954,836	70
19	CHK.HM	CHESAPEAKE ENERGY CORP	2.500	5/15/37	BB	4,152,725	26
20	SYMC.GD	SYMANTEC CORP	0.750	6/15/11	NR	3,942,932	63
21	INTC.GD	INTEL CORP	2.950	12/15/35	Α	3,815,603	136
22	CHK.HQ	CHESAPEAKE ENERGY CORP	2.250	12/15/38	BB	3,811,010	69
23	PLD.GX	PROLOGIS	1.875	11/15/37	BBB	3,572,393	83
24	AMD.GG	ADVANCED MICRO DEVICES INC	6.000	5/1/15	CCC	3,544,882	67
25	NIHD.GH	NII HOLDINGS INC	3.125	6/15/12	NR	3,451,810	84